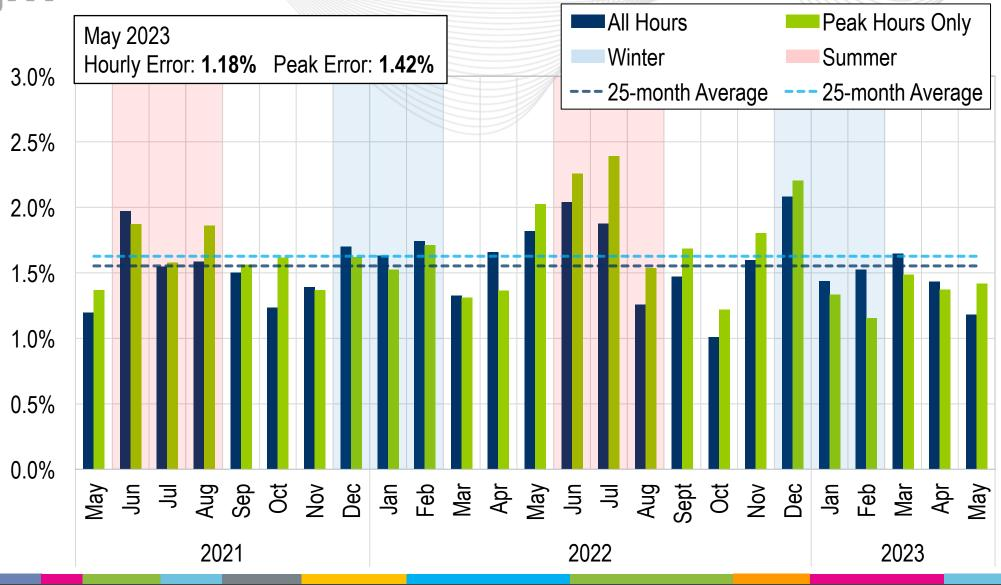


System Operations Report

Hong Chen Principal Engineer, Markets Coordination MC Webinar June 20th, 2023

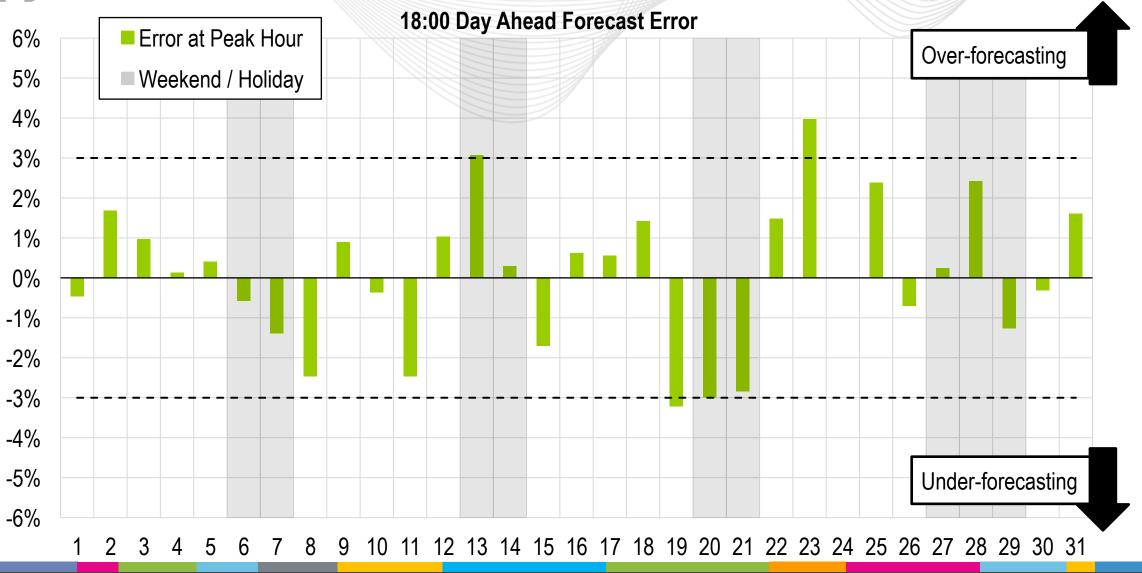


Average Load Forecast Error

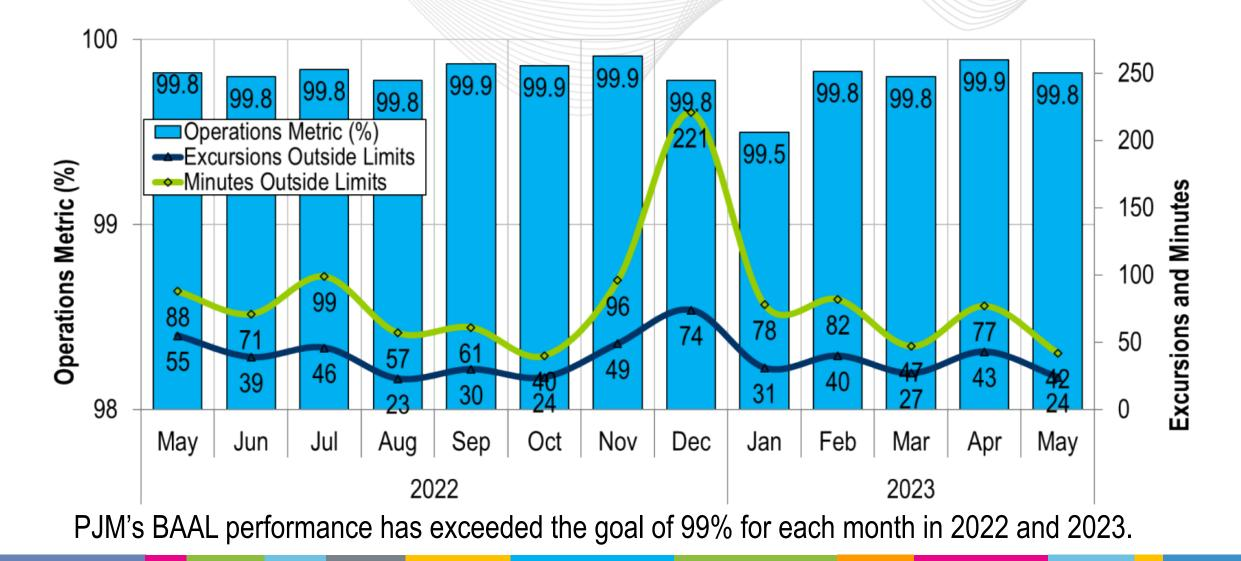




Daily Peak Forecast Error (May)



Monthly BAAL Performance Score





Operational Summary (May)

- 1 spinning event
- 5 Shared Reserve events
- The following Emergency Procedures occurred:
 - -7 High System Voltage Actions
 - -1 Hot Weather Alert
 - -8 Post Contingency Local Load Relief Warnings

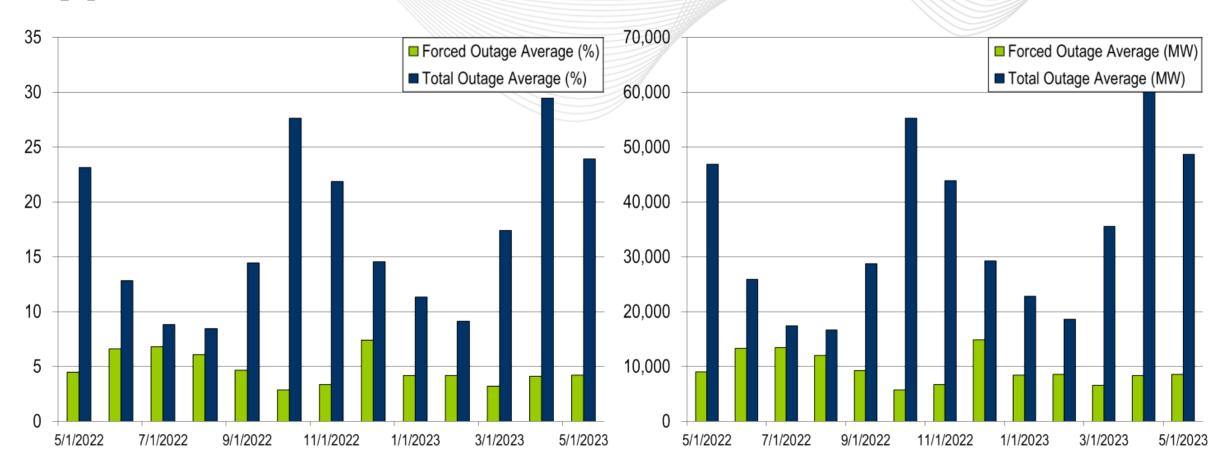


Shortage Case Approvals

- 39 Shortage Cases Approved
- The approved Shortage Cases occurred on:
 - 5/12/2023 13 Approved Shortage Cases
 - Approved for the 1:59, 2:10-2:50, and 5:35-5:59 intervals
 - Mainly due to increased RTO reserve requirement
 - 5/15/2023 21 Approved Shortage Cases
 - Approved for the 00:25-00:55, 1:25-1:59, 17:50-17:55, and 18:10 intervals
 - Mainly due to increased RTO reserve requirement
 - 5/26/2023 5 Approved Shortage Cases
 - Approved for the 22:10-22:25 intervals
 - Mainly due to increased RTO reserve requirement

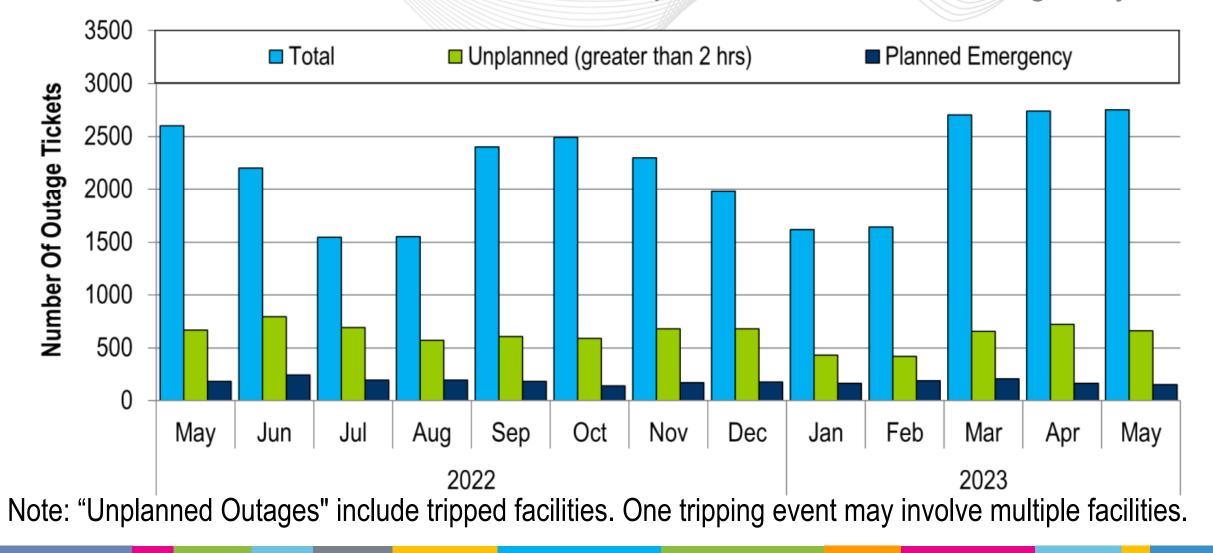
⊅∕pjm

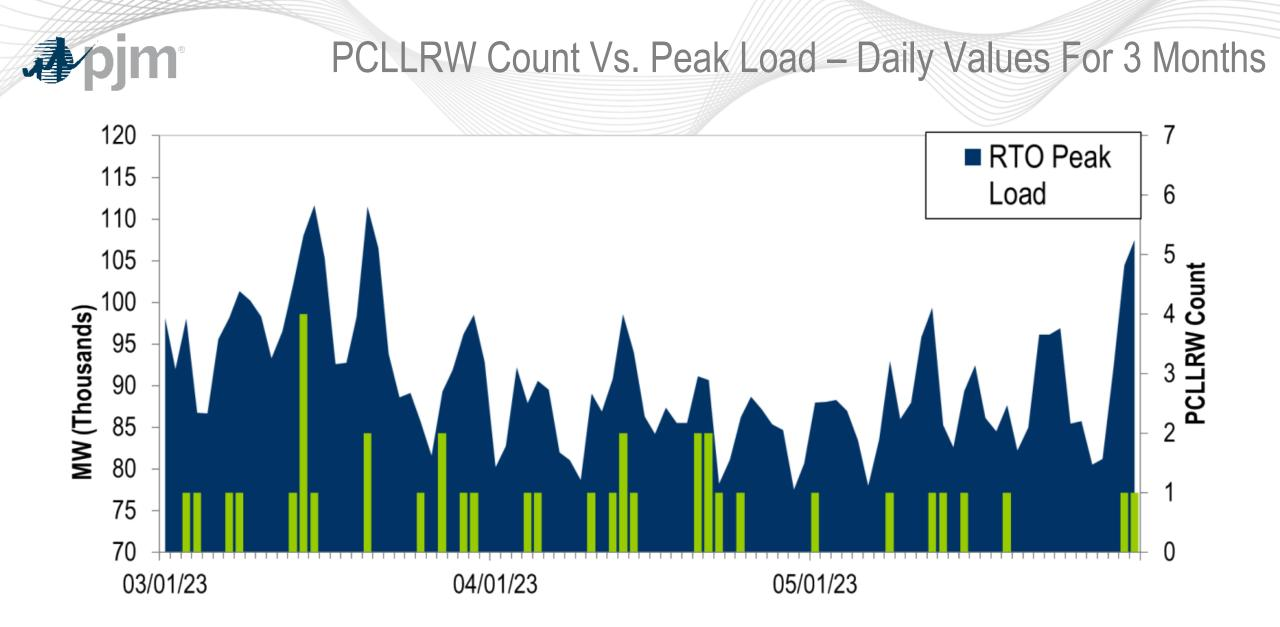
RTO Generation Outage Rate - Monthly



The 13-month average forced outage rate is 4.79% or 9,629 MW. The 13-month average total outage rate is 17.19% or 34,681 MW.

2021-2022 Planned Emergency, Unplanned, and Total Outages by Ticket









Event	Date	Start Time	End Time	Duration	Region	Assigned (MW)	Response (MW)	Penalty (MW)
1	05/28/23	20:09:28	20:16:50	00:07:22	RTO	2437.1	2437.1	0.0

*Response is equal to Assigned for events with duration less than ten minutes





Presenter: Hong Chen, Hong.Chen@pjm.com

SME: Ross Kelly, Ross.Kelly@pjm.com

System Operations Report

Member Hotline (610) 666 – 8980 (866) 400 – 8980 custsvc@pjm.com



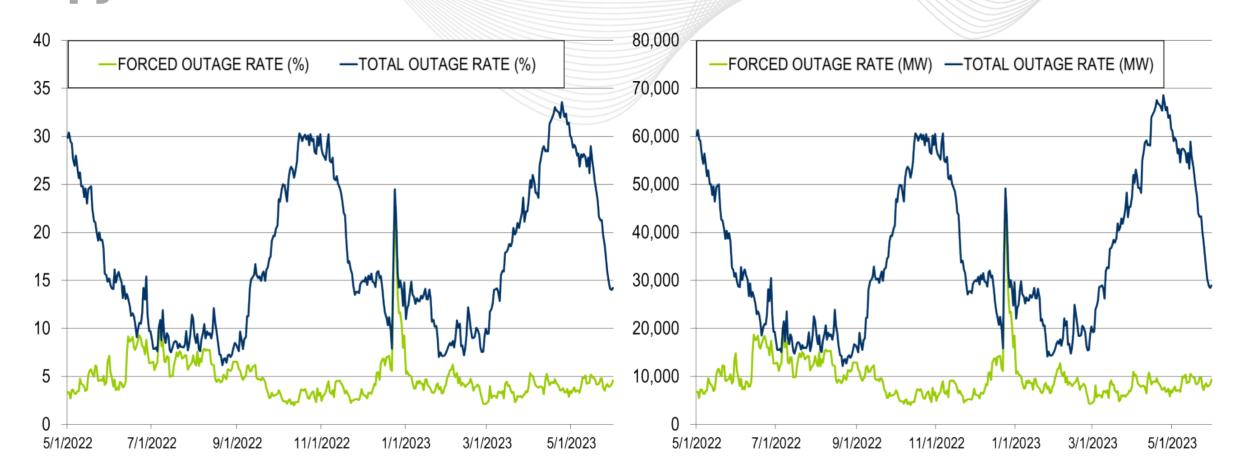
Appendix



Goal Measurement: Balancing Authority ACE Limit (BAAL)

- The purpose of the new BAAL standard is to maintain interconnection frequency within a predefined frequency profile under all conditions (normal and abnormal), to prevent frequency-related instability, unplanned tripping of load or generation, or uncontrolled separation or cascading outages that adversely impact the reliability of the interconnection. NERC requires each balancing authority demonstrate real-time monitoring of ACE and interconnection frequency against associated limits and shall balance its resources and demands in real time so that its Reporting ACE does not exceed the BAAL (BAAL LOW or BAAL_{HIGH}) for a continuous time period greater than 30 minutes for each event.
- PJM directly measures the total number of BAAL excursions in minutes compared to the total number of minutes within a month. PJM has set a target value for this performance goal at 99% on a daily and monthly basis. In addition, current NERC rules limit the recovery period to no more than 30 minutes for a single event.





The 13-month average forced outage rate is 4.79% or 9,629 MW. The 13-month average total outage rate is 17.19% or 34,681 MW.

í ni

PCLLRW Count Vs. Peak Load – Daily Values For 13 Months

