

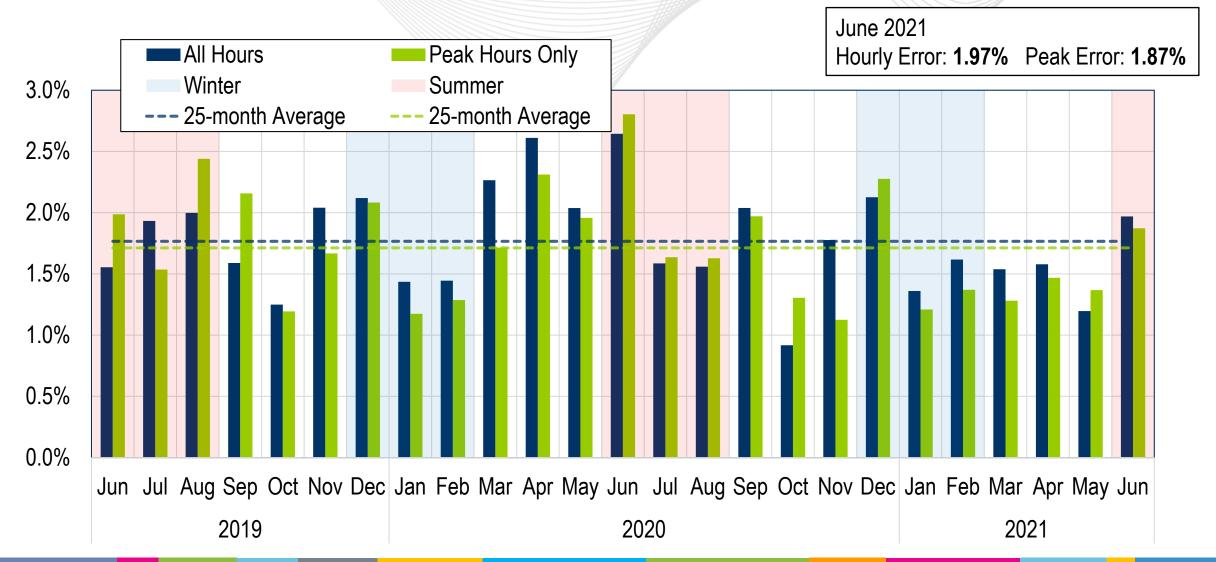
System Operations Report

Hong Chen
Senior Lead Engineer, Markets Coordination
MC Webinar
July 26, 2021

www.pjm.com | Public PJM©2021

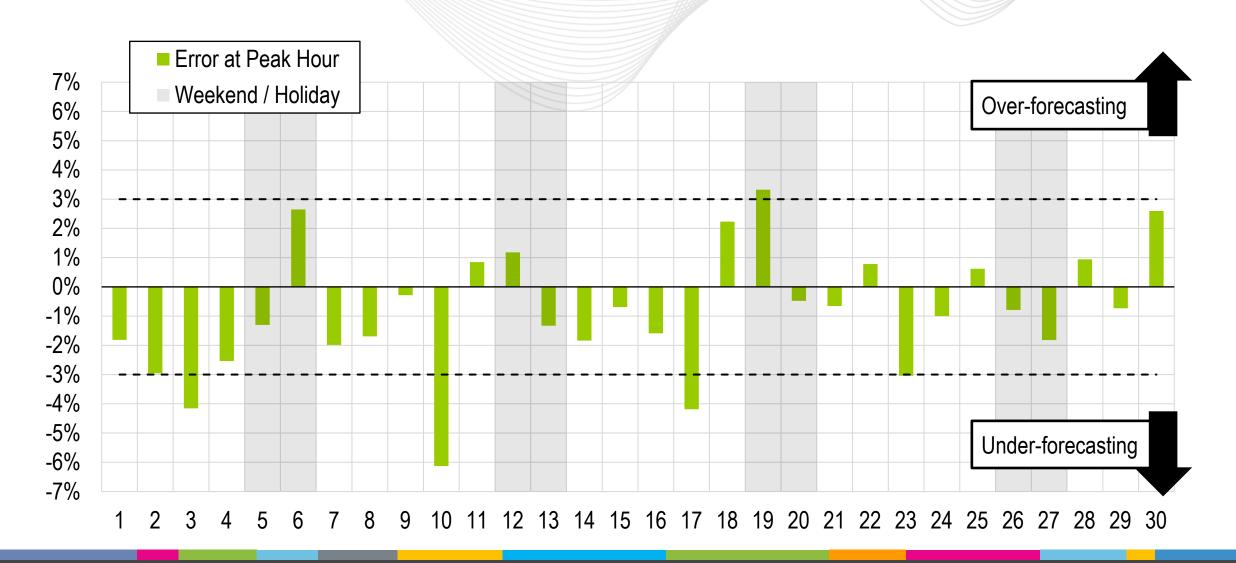


Average Load Forecast Error



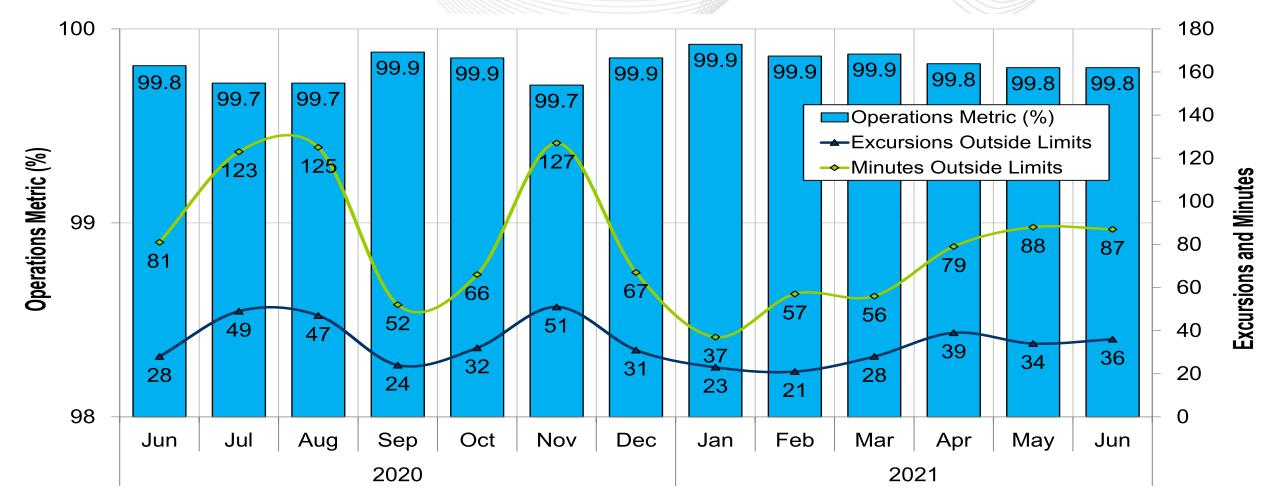


Daily Peak Forecast Error (June)





Monthly BAAL Performance Score



PJM's BAAL performance has exceeded the goal of 99% for each month in 2021.



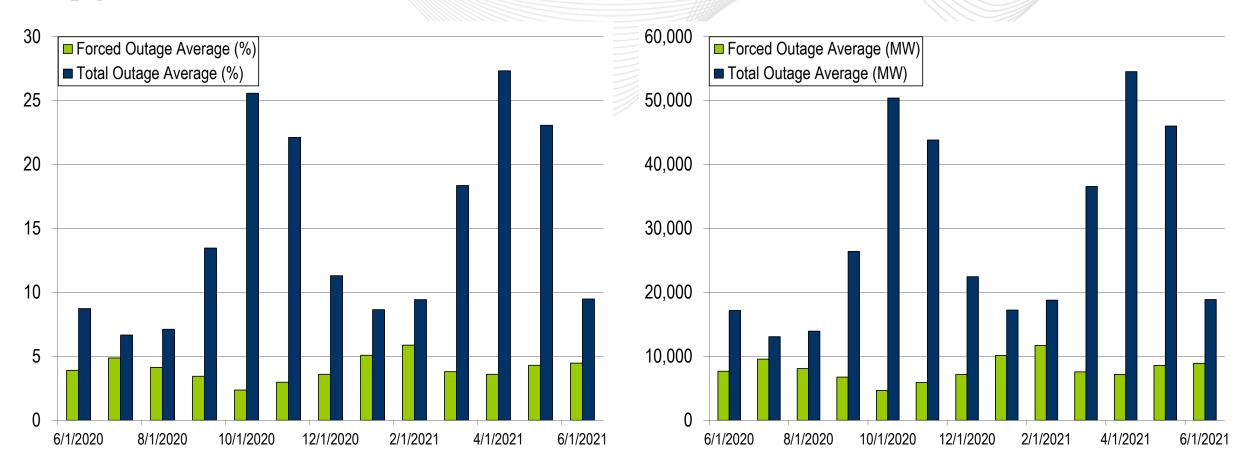
- Two spinning events in the month of June
- Zero reserve sharing events with the Northeast Power Coordinating Council (NPCC)
- The following Emergency Procedures occurred in June:
 - 23 Post-Contingency Local Load Relief Warnings (PCLLRW)
 - -5 Hot Weather Alerts
 - 2 High System Voltages
 - 1 Shortage Case Approved



- 1 Shortage Case Approved
- The approved Shortage Case occurred on:
 - 06/02/21: Effective for 17:00-17:05 pricing interval (1)
 - During the peak load time, a large unit tripped and load became higher.



RTO Generation Outage Rate - Monthly

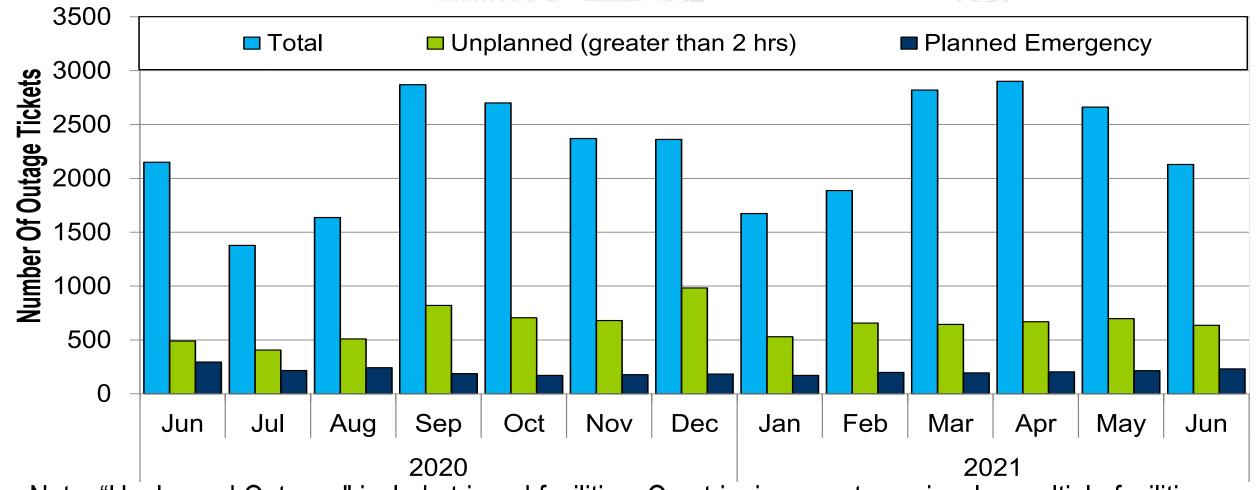


The 13-month average forced outage rate is 4.03% or 7,978 MW. The 13-month average total outage rate is 14.74% or 29,223 MW.

www.pjm.com | Public 7 PJM©2021



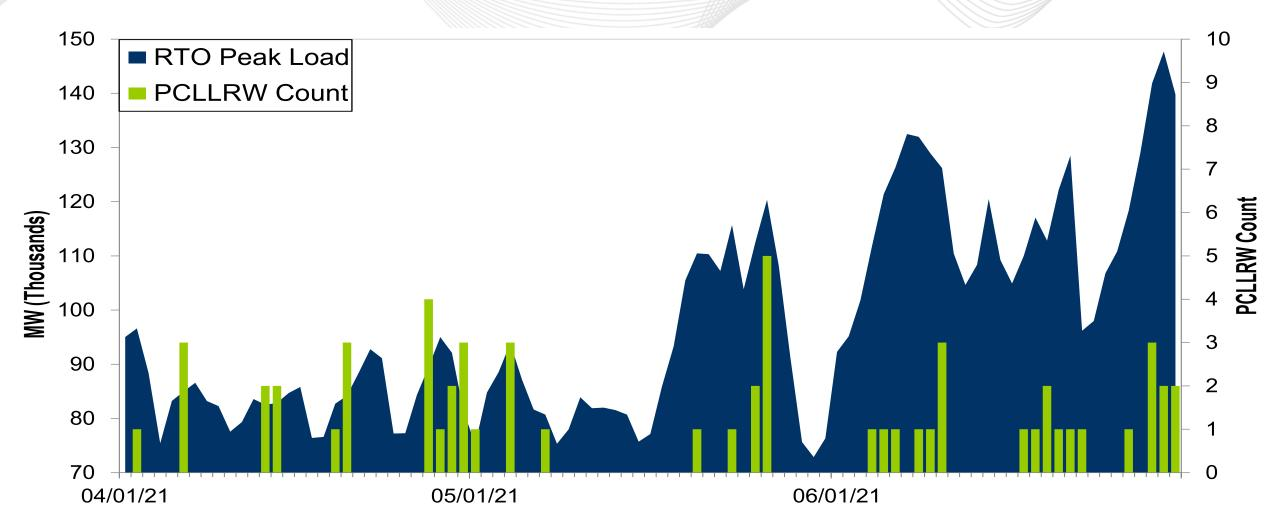
2020-2021 Planned Emergency, Unplanned, and Total Outages by Ticket



Note: "Unplanned Outages" include tripped facilities. One tripping event may involve multiple facilities.



PCLLRW Count Vs. Peak Load - Daily Values For 3 Months





Event	Date	Start Time	End Time	Duration	Region	Tier 1 Estimate (MW)	Tier 1 Response (MW)
1	06/21/21	01:54:26	02:01:23	00:06:57	RTO	2340.8	1764.1
2	06/22/21	23:33:42	23:38:25	00:04:43	RTO	2277.0	1367.8

Event	Date	Start Time	End Time	Duration	Region	Tier 2 Assigned (MW)	Tier 2 Response (MW)	Tier 2 Penalty (MW)
1	06/21/21	01:54:26	02:01:23	00:06:57	RTO	30.0	30.0	0.0
2	06/22/21	23:33:42	23:38:25	00:04:43	RTO	0.0	0.0	0.0

*Tier 2 Response is equal to Tier 2 Assigned for events with duration less than ten minutes



Appendix

 www.pjm.com | Public
 11
 PJM©2021



Balancing Authority ACE Limit - Performance Measure

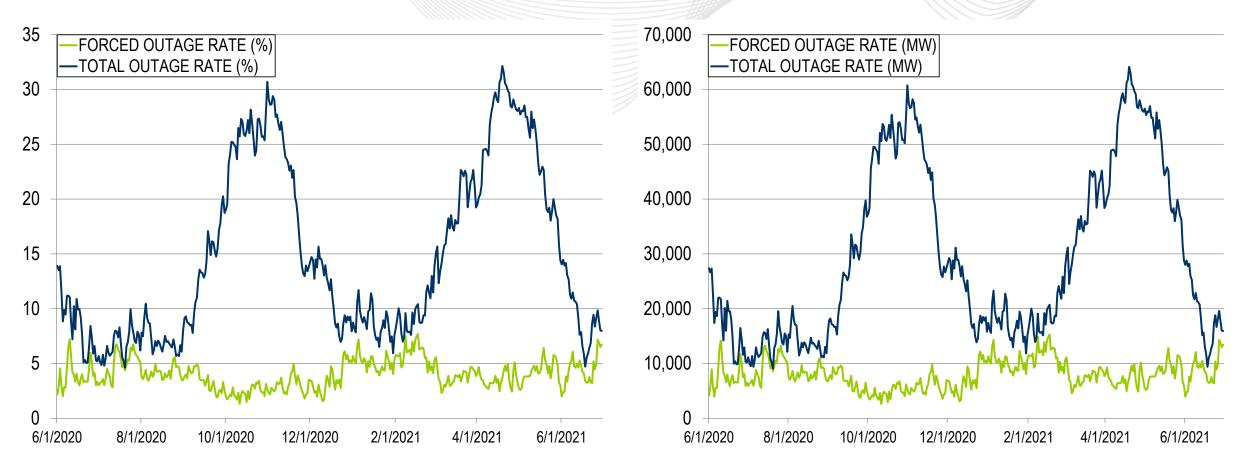
Goal Measurement: Balancing Authority ACE Limit (BAAL)

- The purpose of the new BAAL standard is to maintain interconnection frequency within a predefined frequency profile under all conditions (normal and abnormal), to prevent frequency-related instability, unplanned tripping of load or generation, or uncontrolled separation or cascading outages that adversely impact the reliability of the interconnection. NERC requires each balancing authority demonstrate real-time monitoring of ACE and interconnection frequency against associated limits and shall balance its resources and demands in real time so that its Reporting ACE does not exceed the BAAL (BAAL_{LOW} or BAAL_{HIGH}) for a continuous time period greater than 30 minutes for each event.
- PJM directly measures the total number of BAAL excursions in minutes compared to the total number of minutes within a month. PJM has set a target value for this performance goal at 99% on a daily and monthly basis. In addition, current NERC rules limit the recovery period to no more than 30 minutes for a single event.

www.pjm.com | Public PJM©2021



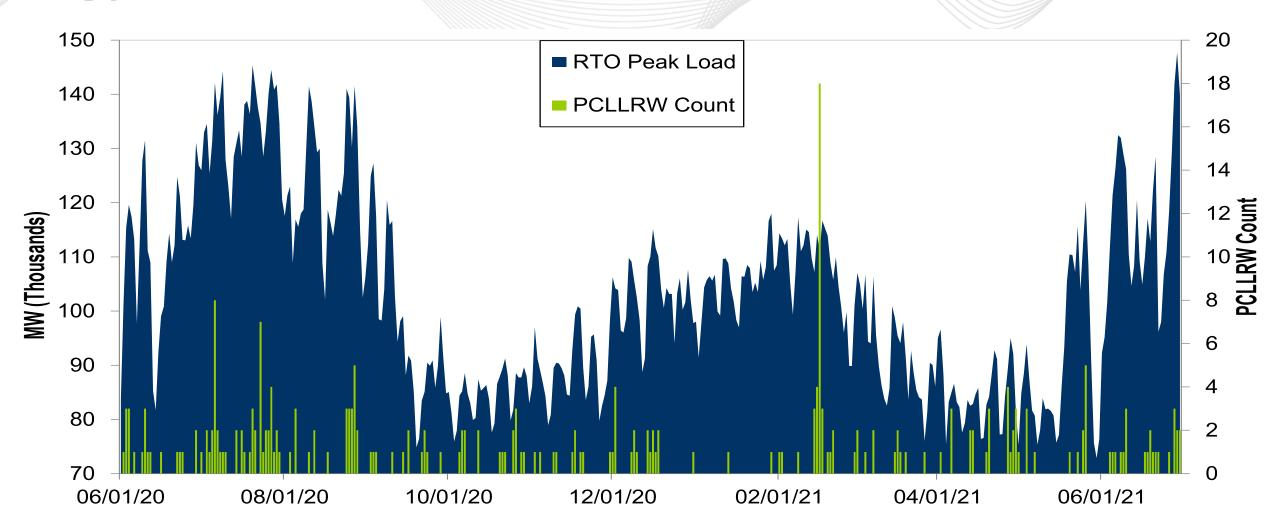
RTO Generation Outage Rate - Daily



The 13-month average forced outage rate is 4.03% or 7,978 MW. The 13-month average total outage rate is 14.74% or 29,223 MW.



PCLLRW Count Vs. Peak Load - Daily Values For 13 Months



www.pjm.com | Public PJM©2021



Presenter:

Hong Chen, Hong.Chen@pjm.com

SME:

David Kimmel,
David.Kimmel@pjm.com

System Operations Report



Member Hotline

(610) 666 - 8980

(866) 400 - 8980

custsvc@pjm.com