

PJM.com Roadmap

As of April 17, 2023 Anitha Nekkalapudi

www.pjm.com | Public PJM © 2023



Updated timeline on Secure area expiration and Emissions



Impact Details - PJM.com

Product - Action Required	Deadline	Who May Be Affected
Secure Area Expiration – click the Renew Now link on the secure page	End of Q2 2023	Anyone with access to secure areas on pjm.com
Emissions Update - no action required; additional data to be added	April 2023	Anyone visiting the Markets & Operations page of PJM.com or using the PJM Now app









2023 Roadmap for PJM.com

2023 Feb Mar Apr May Sep Nov Dec Jan Jun Jul Aug **Secure Area Expiration Production Search Updates Production Slowness** Production **Emissions Production**

Legend
Start Date
End Date



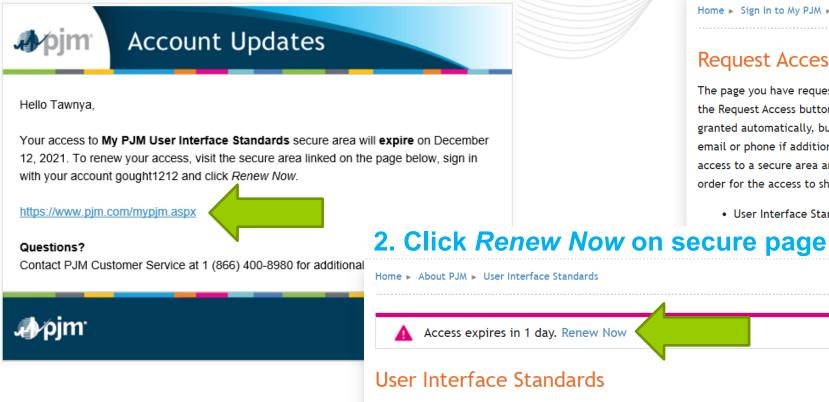
- Access will expire:
 - 2 years after granted for non-members
 - 3 years after granted for members and PJM staff
- Notification will be sent before access expires

Area	Action Required
PJM.com secure areas requiring access approval, as well as potentially CEII authorization	Use the renew option to keep access

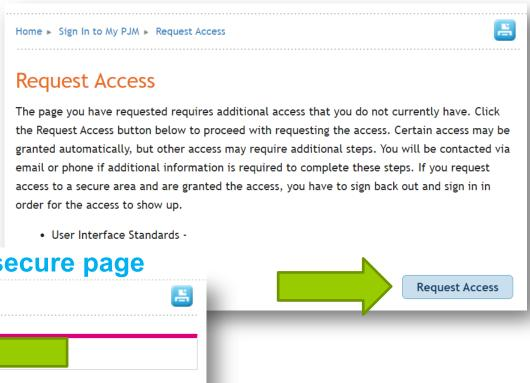


Renewing Secure Area Access

1. Email reminder sent before expiration



3. Click Request Access button



This section of the website provides user interface standards for development, testing and

maintenance of the following PJM websites and tools:



Emissions Data Updates

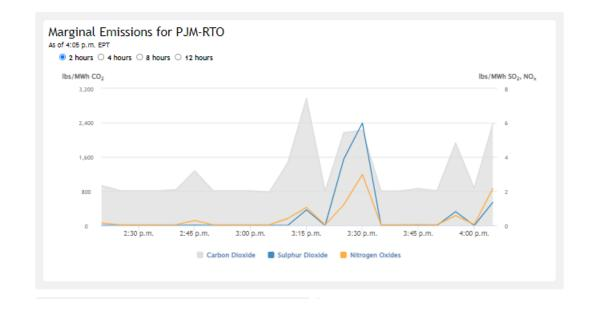
- Marginal Emissions display went live on PJM.com and PJM Now on Dec. 22.
- Average Hourly Emissions display is planned for Q2 2023.

Home > Markets & Operations > Emissions

Emissions

PJM's marginal emissions graph reflects the marginal emissions rates of carbon dioxide (CO₂), nitrogen oxides (NO_x) and sulfur dioxide (SO₂). The marginal emissions are the emissions caused by producing the last megawatt of energy on the system. Any variations in dispatch patterns to ensure system-wide reliability may change the set of marginal units. Therefore, a significant change in dispatch could shift the marginal generating unit, and thus, the marginal emission rates accordingly.

This information is based on annually reported average data from electric generators within the PJM footprint. PJM does not receive real-time emissions data from plants.





Facilitator:

Todd Keech, Todd.Keech@pjm.com

Secretary:

Dave Miscavage, <u>Dave.Miscavage@pjm.com</u>

SME/Presenter:

Anitha Nekkalapudi, Anitha. Nekkalapudi@pjm.com

Scraping/Accessing Data:

Kirsten Lusska, Kirsten.Lusska@pjm.com

PJM.com



Member Hotline

(610) 666 - 8980

(866) 400 - 8980

custsvc@pjm.com





Product Details

www.pjm.com | Public PJM © 2023



PJM's corporate website, www.pjm.com, is the interface for information and tools used by PJM and its members & stakeholders

Key Product Features

- Display Content and Data
- Meeting/Event/Training Registration, Secure Content Areas
- Manuals, Filings & Orders, Reports
- Real-Time Dashboards, Maps