

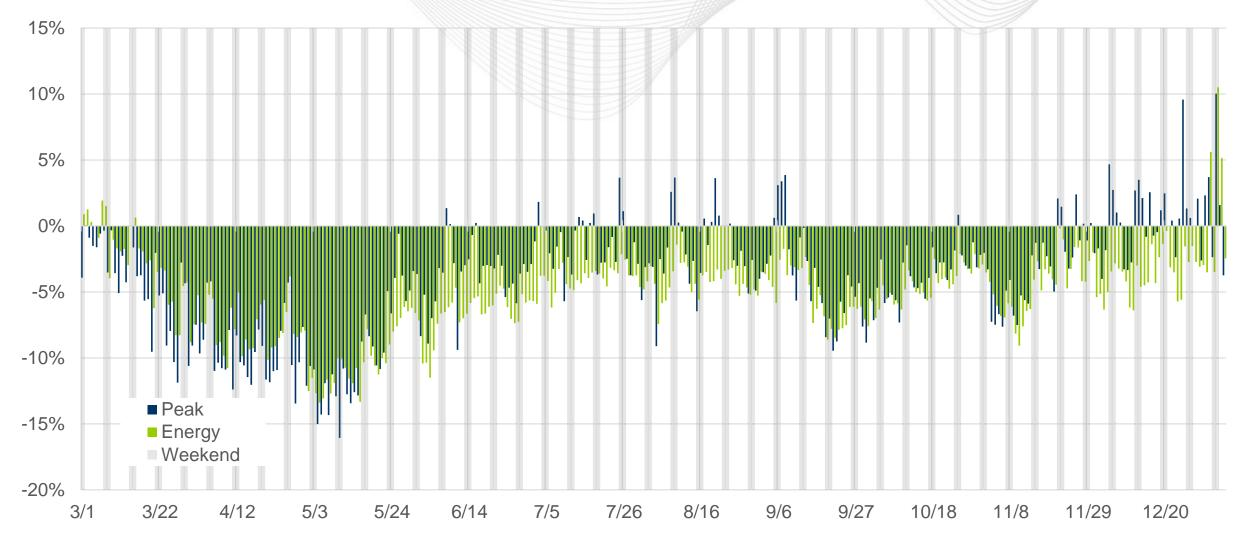
Recent COVID-19 Load Impacts

Planning Committee January 11, 2021

www.pjm.com | Public PJM © 2021



Estimated Impact of COVID-19 on Daily Peak and Energy



www.pjm.com | Public 2021



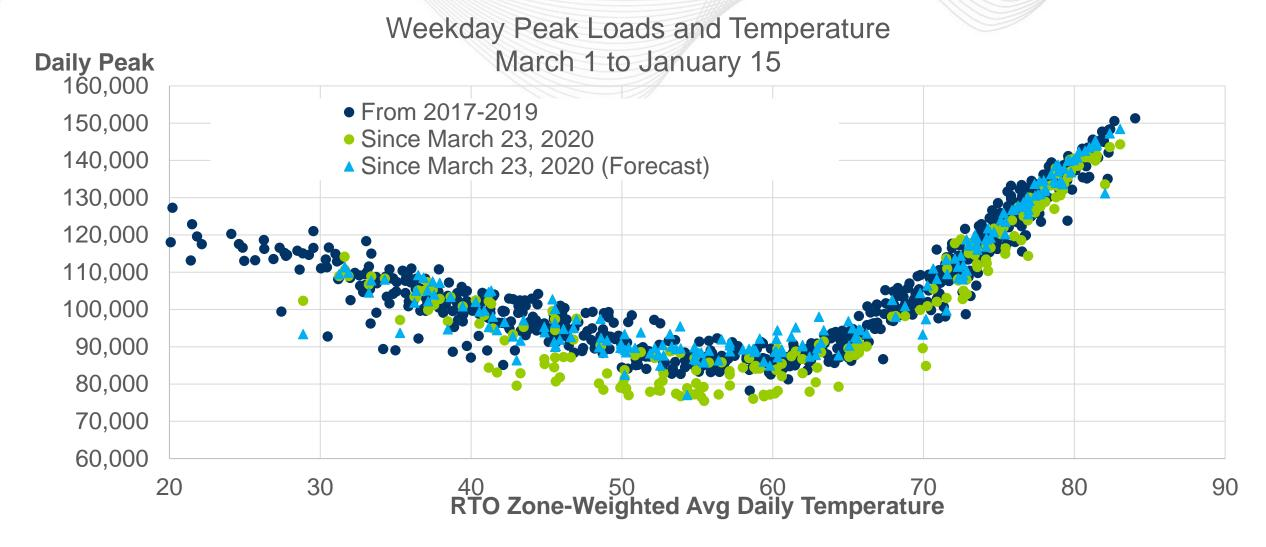
Estimated Impact of COVID-19 on Daily Peak and Energy



www.pjm.com | Public 9JM © 2021



Impact of Weather





Observations on Impact of COVID-19 on Load

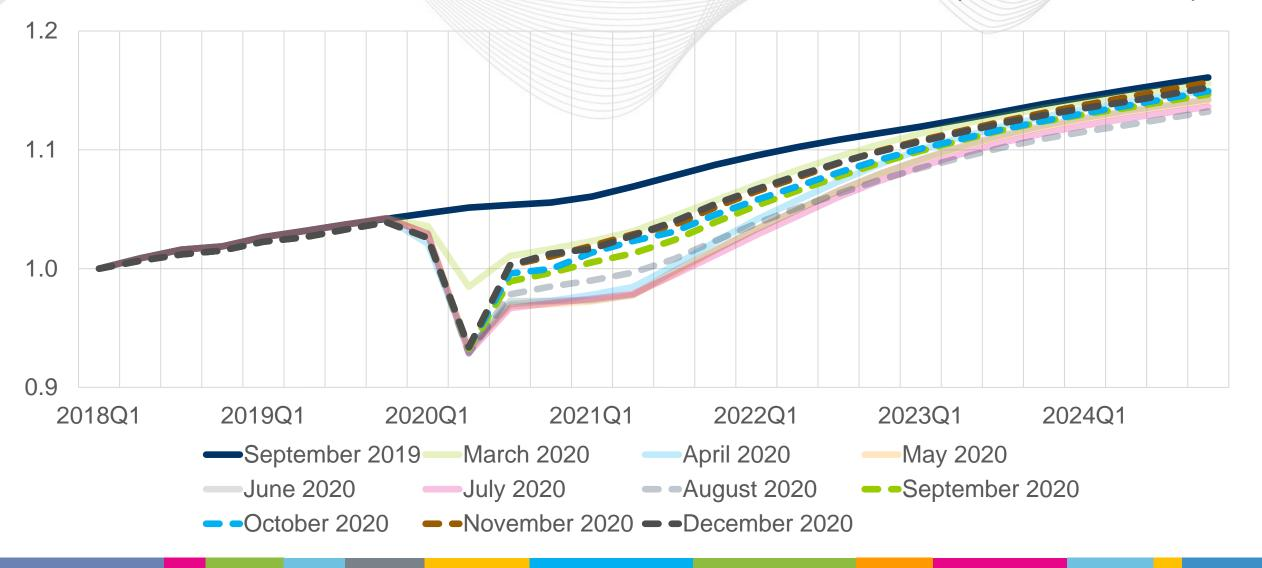
- Impacts were at their most severe in the Spring. Since the beginning of November, weekday peak impacts have averaged 1.9%.
- Recent Christmas and New Year's holidays are clouding the picture of COVID impacts, and should be discounted accordingly. The overall picture still points to drags from the economy being somewhat counterbalanced by behavioral factors through heightened weather sensitivity.

Consider these estimates to be a guide not a rule.

www.pjm.com | Public 5 PJM © 2021



Moody's Analytics Economic Forecast U.S. Real Gross Domestic Product (2018Q1 = 1.0)





Presenter:
Andrew Gledhill
andrew.gledhill@pjm.com

COVID-19 Load Impacts



Member Hotline

(610) 666 - 8980

(866) 400 - 8980

custsvc@pjm.com