

System Operations Report

Stephanie Schwarz

Manager, Markets Coordination

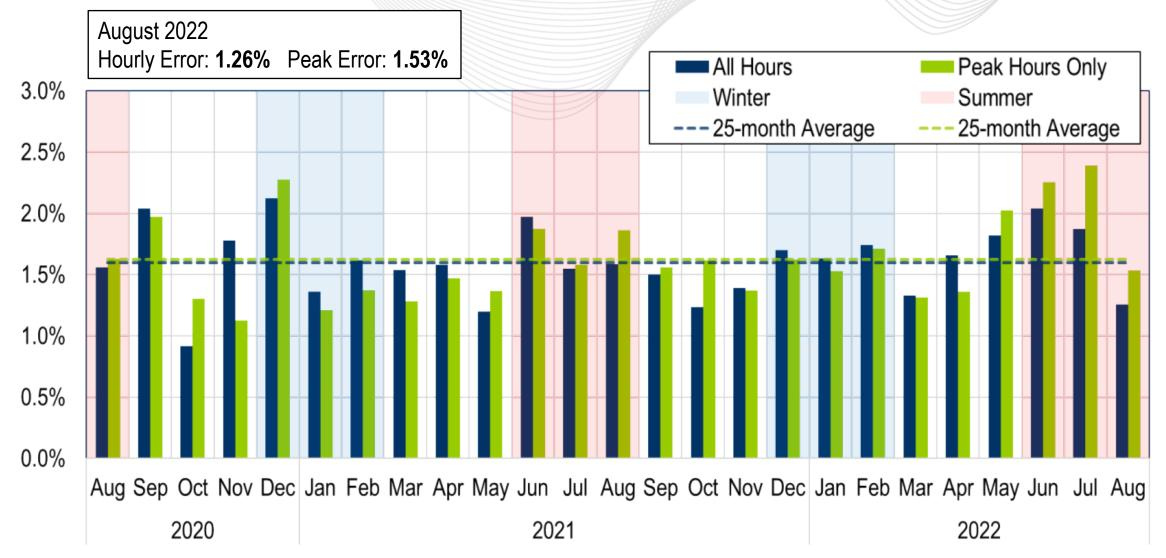
Operating Committee

September 8th, 2022

www.pjm.com | Public PJM©2022

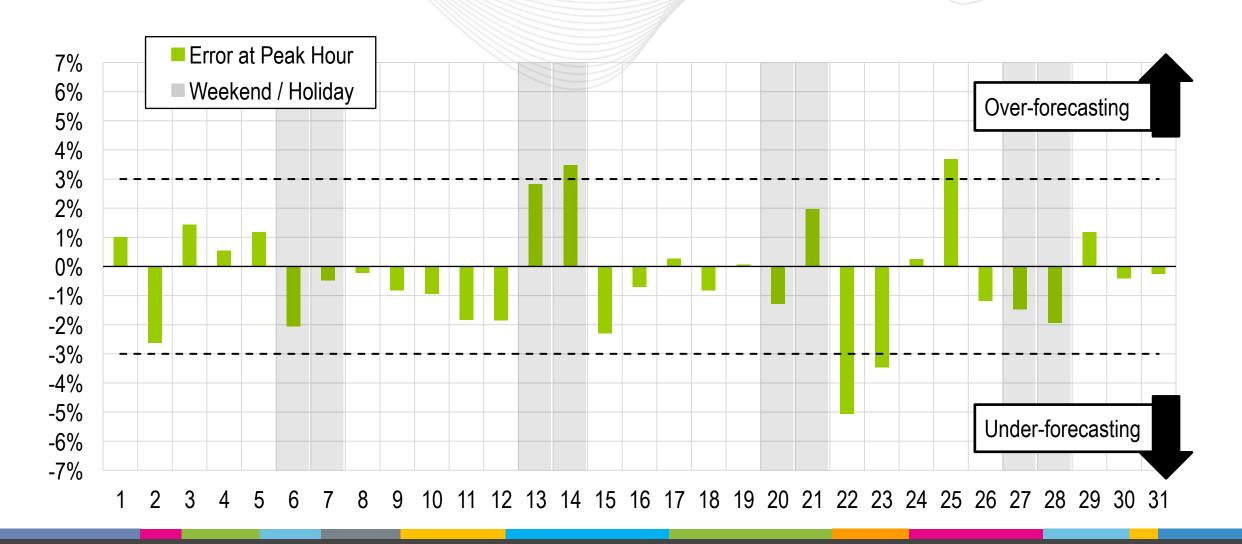


Average Load Forecast Error



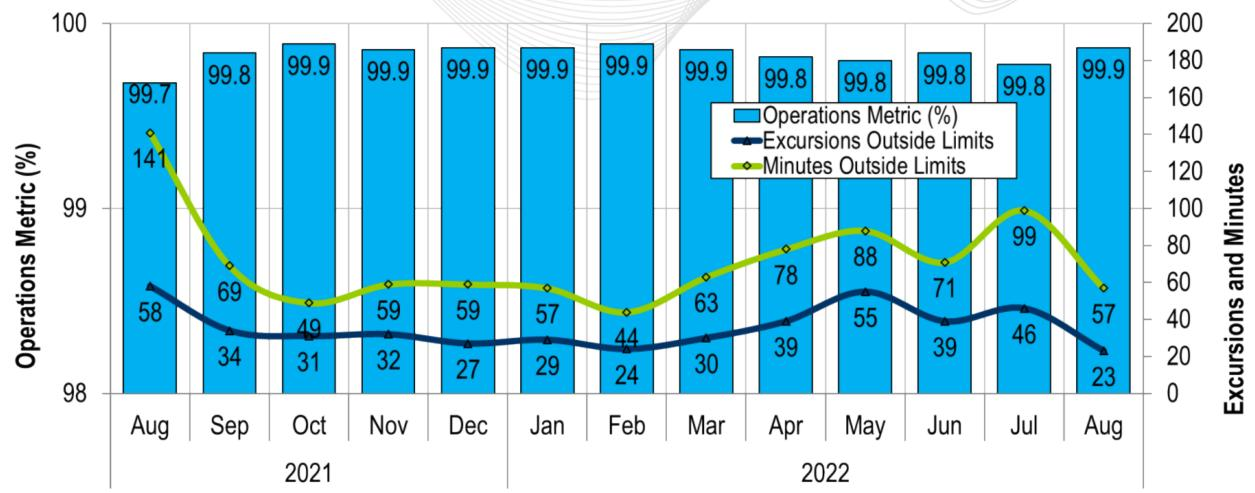


Daily Peak Forecast Error (August)





Monthly BAAL Performance Score



PJM's BAAL performance has exceeded the goal of 99% for each month in 2022.



- Four reserve sharing event with the Northeast Power Coordinating Council (NPCC)
- The following Emergency Procedures occurred:
 - 7 Hot Weather Alerts
 - 1 Geomagnetic Disturbance Warning
 - 34 Post-Contingency Local Load Relief Warnings (PCLLRW)

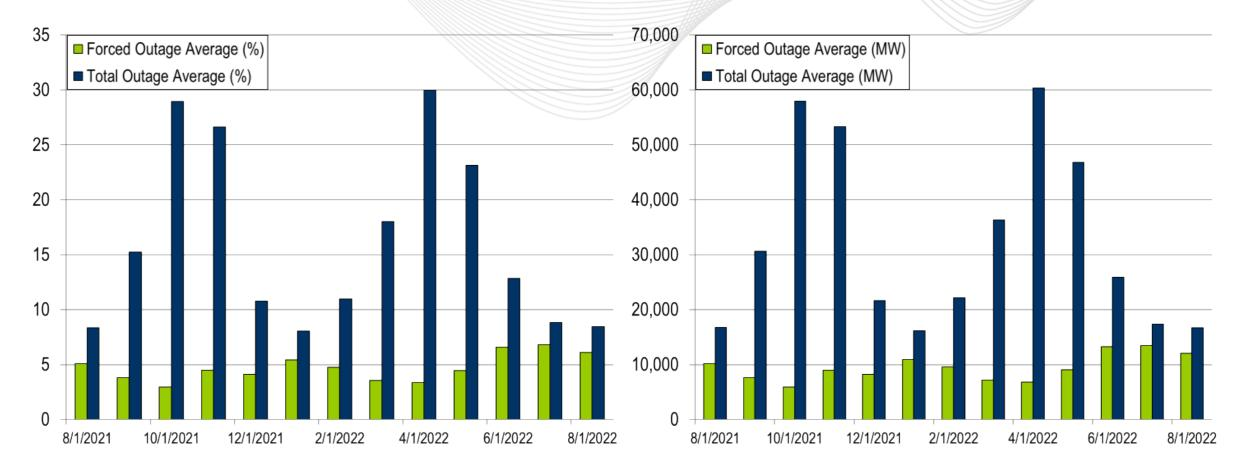


Shortage Case Approvals

No Shortage Cases were approved in August 2022



RTO Generation Outage Rate - Monthly

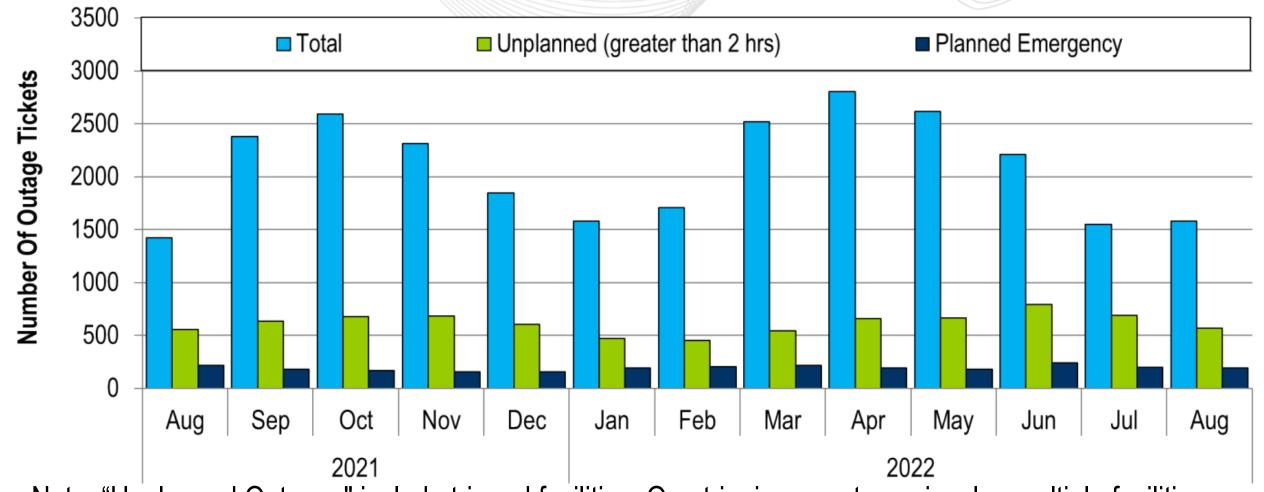


The 13-month average forced outage rate is 4.74% or 9,496 MW. The 13-month average total outage rate is 16.16% or 32,464 MW.

www.pjm.com | Public 7 PJM©2022



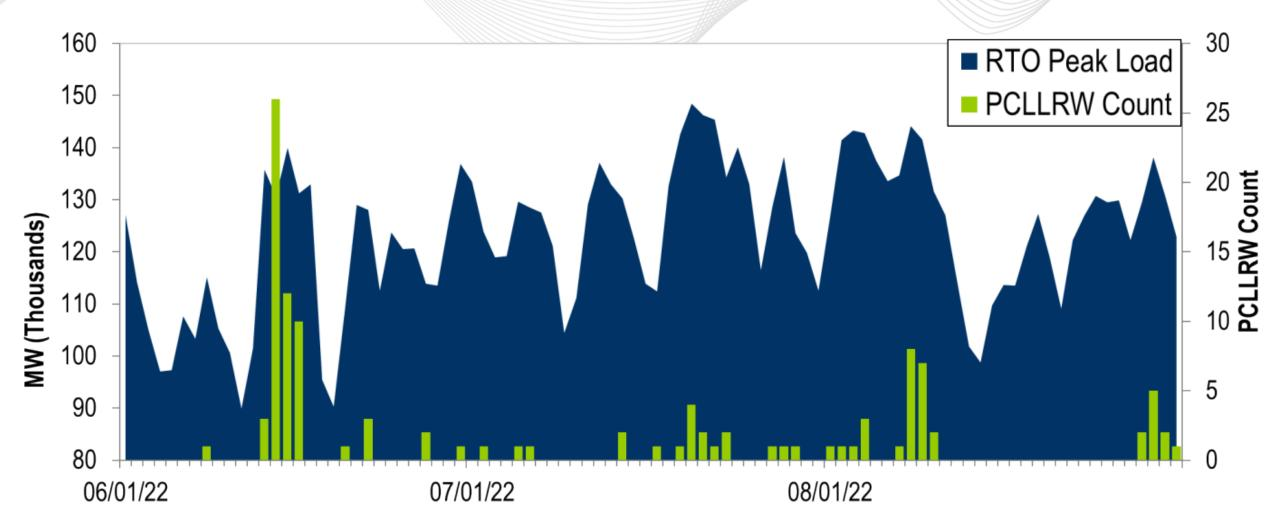
2021-2022 Planned Emergency, Unplanned, and Total Outages by Ticket



Note: "Unplanned Outages" include tripped facilities. One tripping event may involve multiple facilities.



PCLLRW Count Vs. Peak Load - Daily Values For 3 Months





No Spin Events occurred in August 2022

*Tier 2 Response is equal to Tier 2 Assigned for events with duration less than ten minutes



Presenter:

Stephanie Schwarz, Stephanie.Schwarz@pjm.com

SME:

Ross Kelly, Ross.Kelly@pjm.com

System Operations Report



Member Hotline

(610) 666 - 8980

(866) 400 - 8980

custsvc@pjm.com



Appendix



Balancing Authority ACE Limit - Performance Measure

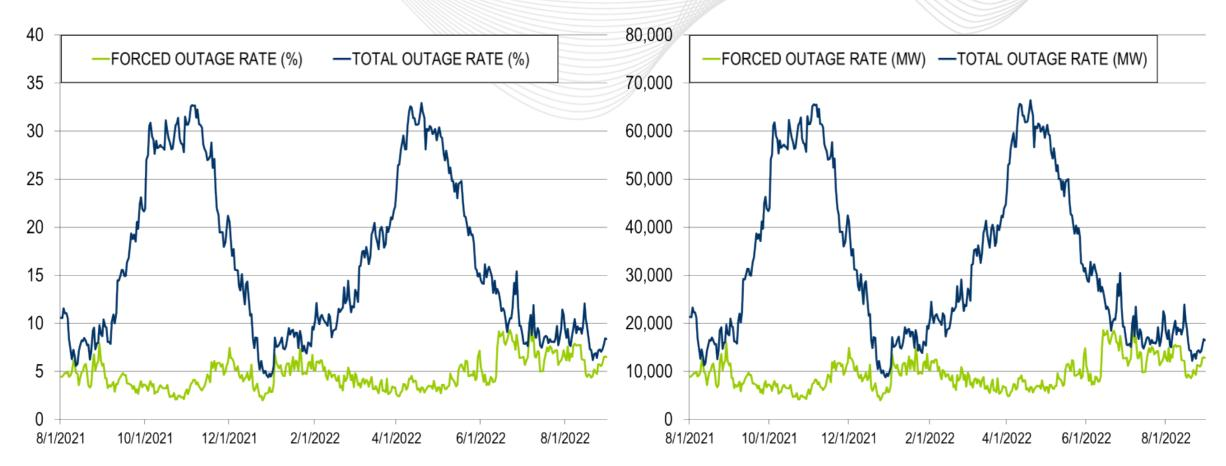
Goal Measurement: Balancing Authority ACE Limit (BAAL)

- The purpose of the new BAAL standard is to maintain interconnection frequency within a predefined frequency profile under all conditions (normal and abnormal), to prevent frequency-related instability, unplanned tripping of load or generation, or uncontrolled separation or cascading outages that adversely impact the reliability of the interconnection. NERC requires each balancing authority demonstrate real-time monitoring of ACE and interconnection frequency against associated limits and shall balance its resources and demands in real time so that its Reporting ACE does not exceed the BAAL (BAAL LOW or BAAL HIGH) for a continuous time period greater than 30 minutes for each event.
- PJM directly measures the total number of BAAL excursions in minutes compared to the total number of minutes within a month. PJM has set a target value for this performance goal at 99% on a daily and monthly basis. In addition, current NERC rules limit the recovery period to no more than 30 minutes for a single event.

www.pjm.com | Public PJM©2022



RTO Generation Outage Rate - Daily



The 13-month average forced outage rate is 4.74% or 9,496 MW. The 13-month average total outage rate is 16.16% or 32,464 MW.



PCLLRW Count Vs. Peak Load - Daily Values For 13 Months

